Potential & Challenges

Marine Exports of India

Jagdish Fofandi

Vice Chairman - MPEDA



Jagdish Fofandi

About the Speaker



2023 - Current



2019 - 2023



National President

Seafood Exporters Association of India



Current Vice Chairman

Marine Products Export Development Authority

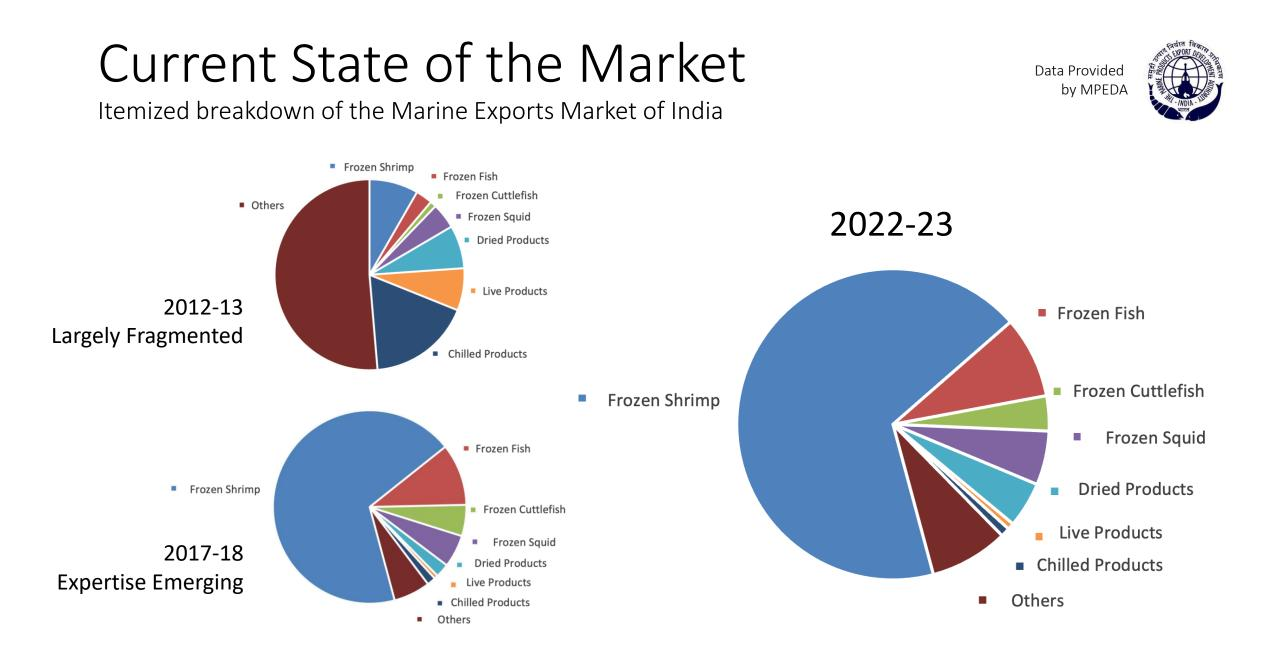
Last Decade of Exports

Export Value in Millions of USD to different Regions

\$3,500.0 2012-13 Total 2017-18 Total 2022-23 Total \$3,512 M \$5,778 M \$8,094 M \$3,000.0 Export Value in Millions of USD \$2,500.0 \$2,000.0 \$1,500.0 \$1,000.0 \$500.0 \$0.0 2012-13 2013-14 2014-15 2015-16 2016-17 2017-18 2018-19 2019-20 2020-21 2021-22 2022-23 **USA** EUROPEAN UNION SOUTH EAST ASIA MIDDLE EAST JAPAN CHINA OTHERS



Data Provided by MPEDA





A Closer look at the Trade Partners Sentiments of the individual markets

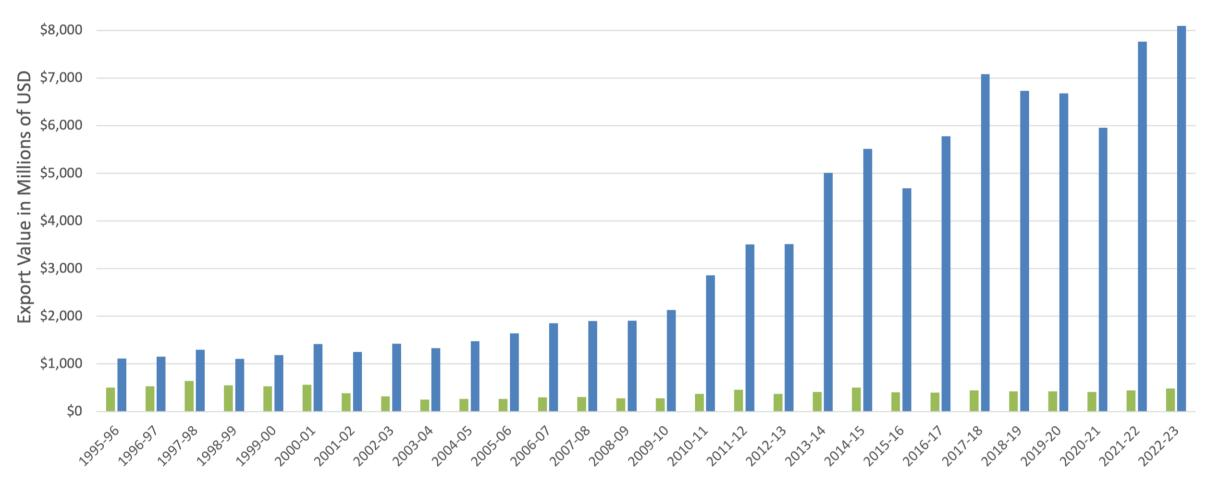






The Story of Stagnation

A closer look at Indian marine exports to Japan over the years

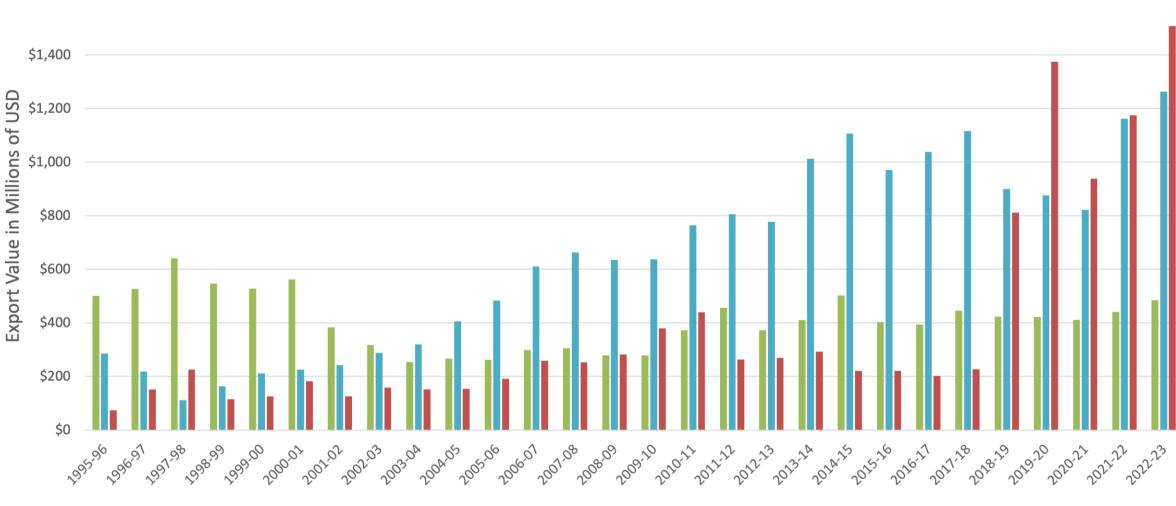


JAPAN TOTAL



The New Markets

Growth of Indian marine exports to EU & China in recent years



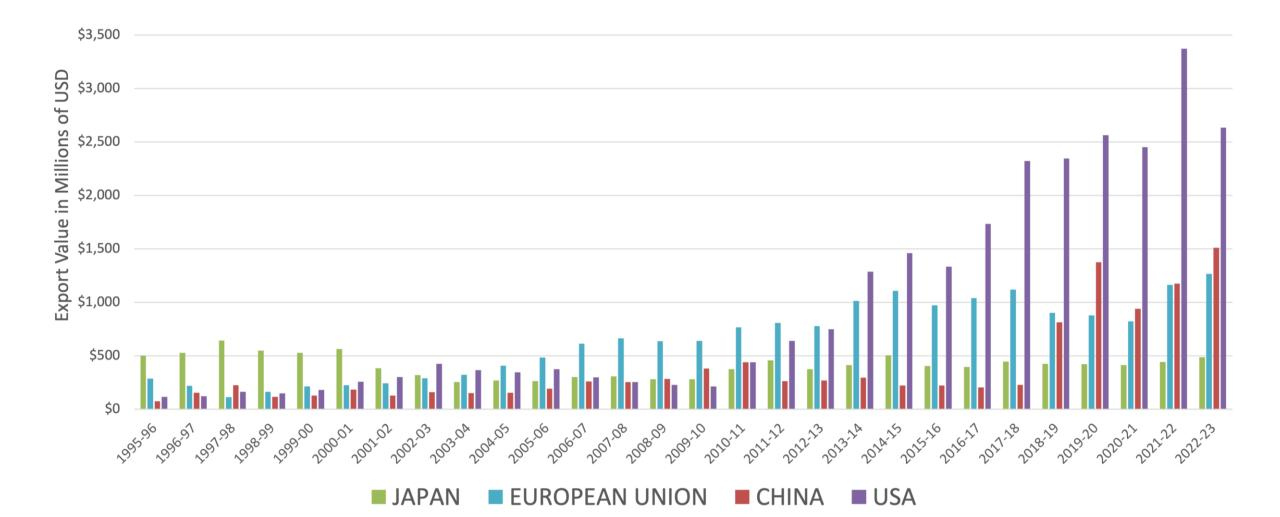
🛛 JAPAN 🛛 EUROPEAN UNION 🗖 CHINA



The Other Giant



The Story of Indian marine exports to the USA

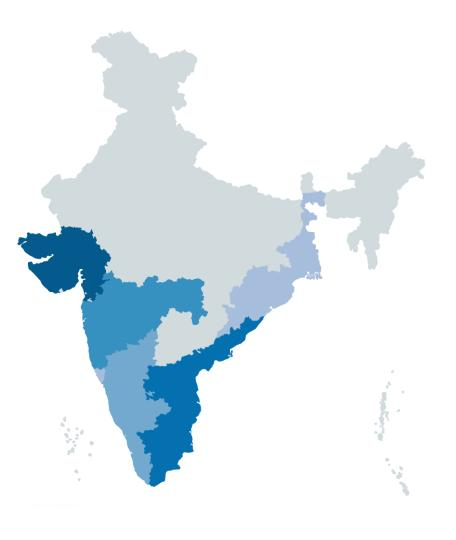


Marine Hurdles

Current Challenges faced by Packers, Producers, & Fishing Communities









Surge of Surimi India's exposure to new technology in the industry





Other Potential Markets

What lies ahead in terms exploring other new & existing markets

A Special Thanks to



